

Dishwasher Bosch Ascenta SHE3AR55UC 08 Disassembly

Stopped washing. Display goes from Active to Clean within 1 min and no action

Written By: Wolfgang

INTRODUCTION


Dishwasher stopped washing. No pump sound. Display goes from Active to Clean in about 1 minute.



TOOLS:


Slip Joint Pliers (1)

Step 1 — Dishwasher Bosch Ascenta SHE3AR55UC 08 Disassembly




Cause: pump impeller blocked. .

Step 2




Pump impellor blocked

Step 3




Take out water with a cup or turkey baster and sponge.

Step 4



 Take out filter: left turn the cylindrical filter, take out the silver flat filter, drain water with sponge or turkey baster. Then remove white plastic part front/right by pulling out the long latch horizontally with pliers and then pull the plastic up.

Step 5



• That gives access to the impeller. Make sure it is not blocked. In my case there was a broken piece of glass that blocked it. Make sure it turns freely.. Replace everything - should work now.

To reassemble your device, follow these instructions in reverse order.