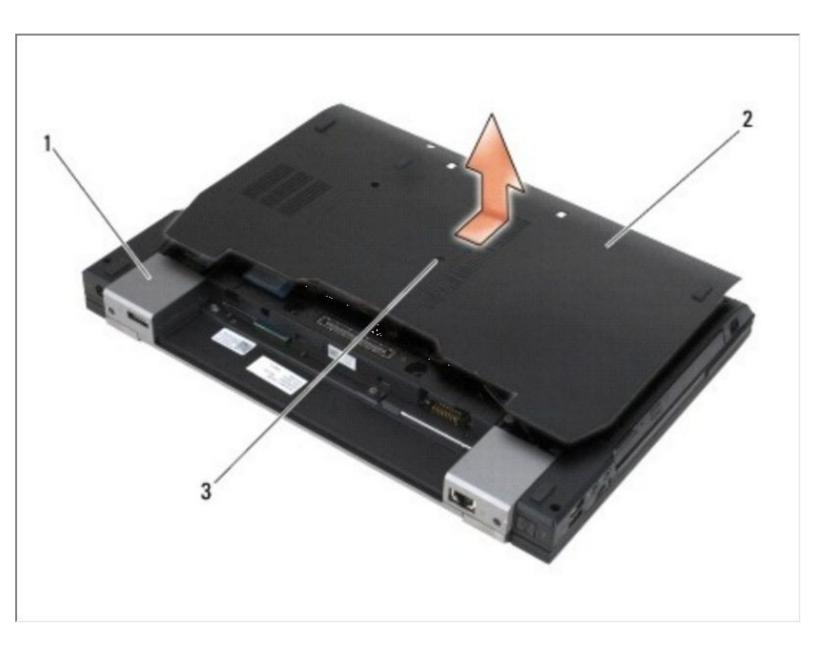


## **Dell Precision M2400 Base Cover Replacement**


Written By: Johnathan Hammond





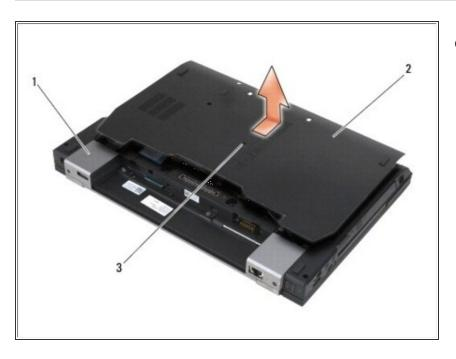
Phillips #0 Screwdriver (1)

## Step 1 — Battery



- Slide the battery release latches toward each other to lock them in an open position.
  - Slide the battery out of the battery bay.

## Step 2 — Base Cover



- Loosen the captive screw.
  - Slide the bottom of the base assembly away from the hinge covers, and lift to remove the bottom of the base assembly.

To reassemble your device, follow these instructions in reverse order.