


# Sony Alpha DSLR- A850 Camera strap Replacement

This guide shows how to detach the camera strap from the camera and replace it with a new one

Written By: Walter Littlefield




## Step 1 — Camera strap




- Locate strap of camera.
- (i) There is a buckle on either side of the strap.
  - Pick one side of the strap to start on.

#### Step 2




• With thumb push the short end of the strap through the buckle creating a loop.

#### Step 3



• Pull on the loop until the strap comes out of one end of the buckle.

#### Step 4



• Pull strap from the other side of the buckle until it is completely removed from the buckle.

#### Step 5



• Hold retaining clamp and pull strap through it.

### Step 6



• The strap is now free to pull the rest of the way off of the camera.

To reassemble your device, follow these instructions in reverse order.